

by NSHAMA®

WARDA II
APARTMENTS

TOWN SQUARE PARK



CONTENTS

TOWN SQUARE DUBAI

04.....The Master Plan**06**.....About Town Square Dubai

WARDA II APARTMENTS

08....About WARDA II

10.....Interior & Exterior

12....Lifestyle & Facilities



The Master Plan

Town Square Dubai







Size Equals to 11 Football Pitches



10 km Nature 28,000 m2 Trail Network of Green Area Cycling Paths



3.4 km2



Reel Cinema



Central Park of over 50,000



154,000 m2 of Parks



Vida Hotel



Over 600





8000 m2 Retail Outlets Basketball Courts & Skate Parks



6 km Jogging





Warda II

Town Square Park

Whether you're a first-time buyer looking for a secure investment, about to start a family, or simply want to enjoy a new and lively part of town, Warda at Town Square Park is the perfect location.

This warm community is a place of opportunity and endless possibilities.

Interior

From floor to ceiling, beautiful interior design covers the interior of all Warda apartments.

Every element and each feature has been intricately designed to create a warm and welcoming home.





Exterior

Every inch of the exterior has been designed with great attention and precision to create a stunning residential facility that is easy on the eye.

Lifestyle


Town Square Park is a hive of activity that is bursting with energy. An abundance of beauty can be found all around you in the 37,000 square metre park, jogging paths, cycling routes and nature trails.

With all fresco coffee shops, hundreds of retail stores, and a cinema too, you're only a few steps away from fun and excitement.

Facilities

Live in a home where a variety of wellness, entertainment and leisure options are just a step away.

Located at the heart of the development, Warda at Town Square Park has a convenient shopping podium in the building, a gorgeous swimming pool in the courtyard and all amenities one would expect from a world-class residential address.





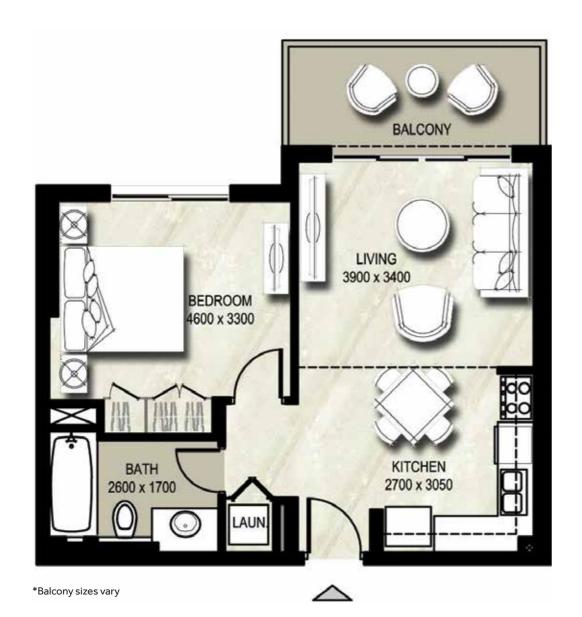






Unit Type 1A

AREA	MIN	MAX
SUITE	50.56 Sq.m / 544.22 Sq.ft	51.04 Sq.m / 549.39 Sq.ft
BALCONY	5.34 Sq.m / 57.48 Sq.ft	64.38 Sq.m / 692.98 Sq.ft
TOTAL BUILT-UP AREA	55.90 Sq.m / 601.70 Sq.ft	114.97 Sq.m / 1237.53 Sq.ft



1BHK

Unit Type 1B

AREA	MIN	MAX
SUITE	52.78 Sq.m / 568.12 Sq.ft	52.94 Sq.m / 569.84 Sq.ft
BALCONY	5.72 Sq.m / 61.57 Sq.ft	52.09 Sq.m / 560.69 Sq.ft
TOTAL BUILT-UP AREA	58.57 Sq.m / 630.44 Sq.ft	105.03 Sq.m / 1130.53 Sq.ft



1. All room dimensions are in metric and measured to structural elements and exclude wall finishes and construction tolerances. 2. All dimensions have been provided by our consultant architects. 3. All materials, dimensions, drawings features and amenities are approximate at the time of printing. 4. Actual area may vary from stated area. Drawings not to scale E&EO. The developer reserves the right tomake revisions to the floor plans and any features, materials, dimensions, drawings and amenities mentioned in this brochure without notice.



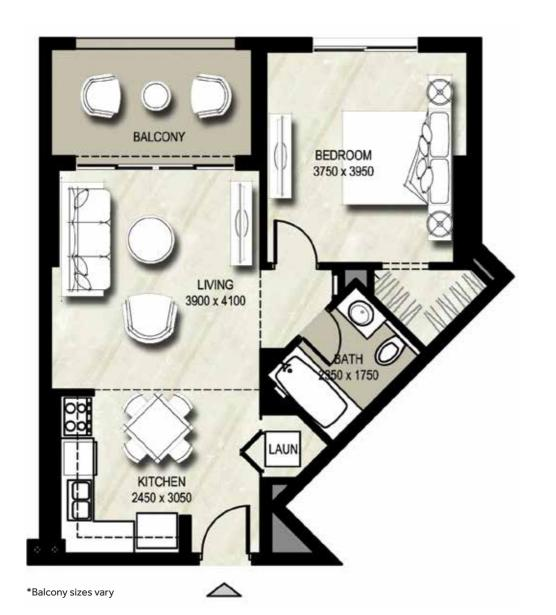






Unit Type 1C

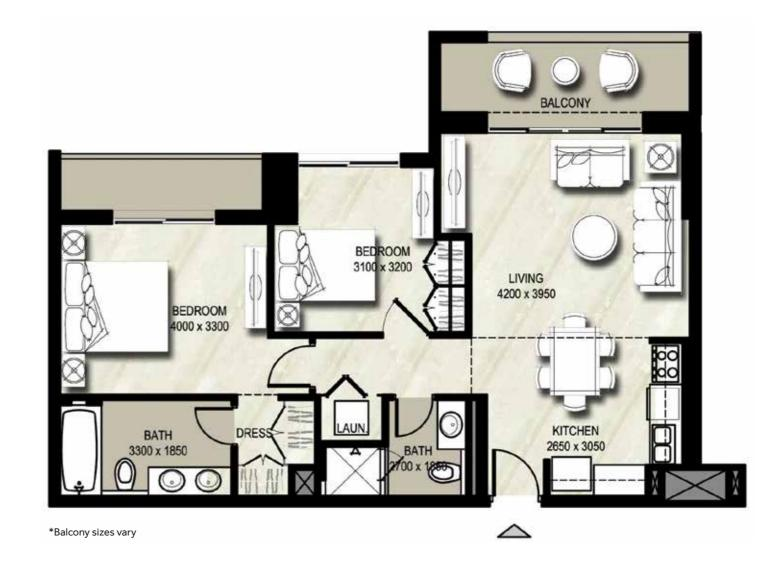
AREA	MIN	MAX
SUITE	54.40 Sq.m / 585.56 Sq.ft	56.08 Sq.m / 603.64 Sq.ft
BALCONY	8.45 Sq.m / 90.96 Sq.ft	50.84 Sq.m / 547.24 Sq.ft
TOTAL BUILT-UP AREA	62.85 Sq.m / 676.51 Sq.ft	106.37 Sq.m / 1144.96 Sq.ft



2BHK

Unit Type 2A

AREA	MIN	MAX
SUITE	77.14 Sq.m / 830.33 Sq.ft	77.96 Sq.m / 839.15 Sq.ft
BALCONY	8.02 Sq.m / 86.33 Sq.ft	91.87 Sq.m / 988.88 Sq.ft
TOTAL BUILT-UP AREA	85.82 Sq.m / 923.76 Sq.ft	169.03 Sq.m / 1819.42 Sq.ft



Disclaimer

1. All room dimensions are in metric and measured to structural elements and exclude wall finishes and construction tolerances. 2. All dimensions have been provided by our consultant architects. 3. All materials, dimensions, drawings features and amenities are approximate at the time of printing. 4. Actual area may vary from stated area. Drawings not to scale E&EO. The developer reserves the right tomake revisions to the floor plans and any features, materials, dimensions, drawings and amenities mentioned in this brochure without notice.

Disclaimer

1. All room dimensions are in metric and measured to structural elements and exclude wall finishes and construction tolerances. 2. All dimensions have been provided by our consultant architects. 3. All materials, dimensions, drawings features and amenities are approximate at the time of printing. 4. Actual area may vary from stated area. Drawings not to scale E&EO. The developer reserves the right tomake revisions to the floor plans and any features, materials, dimensions, drawings and amenities mentioned in this brochure without notice.









Unit Type 2B

AREA	MIN	MAX
SUITE	76.98 Sq.m / 828.61 Sq.ft	82.64 Sq.m / 889.53 Sq.ft
BALCONY	7.95 Sq.m / 85.57 Sq.ft	75.48 Sq.m / 812.46 Sq.ft
TOTAL BUILT-UP AREA	85.02 Sq.m / 915.15 Sq.ft	154.05 Sq.m / 1658.18 Sq.ft



2BHK

Unit Type 2C

AREA	MIN	MAX
SUITE	74.99 Sq.m / 807.19 Sq.ft	76.99 Sq.m / 828.71 Sq.ft
BALCONY	8.41 Sq.m / 90.52 Sq.ft	88.85 Sq.m / 956.37 Sq.ft
TOTAL BUILT-UP AREA	83.63 Sq.m / 900.19 Sq.ft	164.83 Sq.m / 1774.22 Sq.ft











Unit Type 3A

AREA	MIN	MAX
SUITE	110.66 Sq.m / 1191.13 Sq.ft	110.78 Sq.m / 1192.43 Sq.ft
BALCONY	12.93 Sq.m / 139.18 Sq.ft	84.31 Sq.m / 907.51 Sq.ft
TOTAL BUILT-UP AREA	123.71 Sq.m / 1331.60 Sq.ft	194.97 Sq.m / 2098.64 Sq.ft

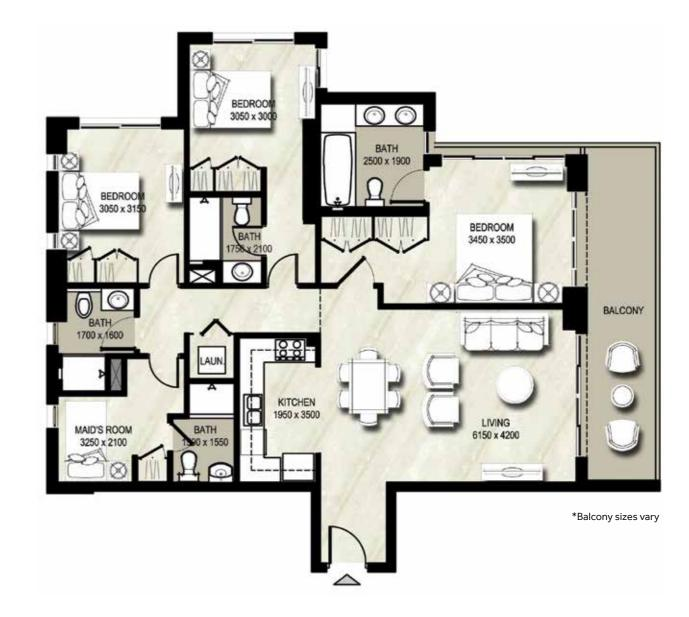


*Balcony sizes vary

3**BHK**

Unit Type 3B

AREA	MIN	MAX
SUITE	117.78 Sq.m / 1267.77 Sq.ft	120.29 Sq.m / 1294.79 Sq.ft
BALCONY	15.86 Sq.m / 170.72 Sq.ft	152.64 Sq.m / 1643.00 Sq.ft
TOTAL BUILT-UP AREA	133.67 Sq.m / 1438.81 Sq.ft	271.13 Sq.m / 2918.42 Sq.ft



Disclaimer



WARDA II APARTMENTS

TOWN SQUARE PARK



by NSHAMA



TownSquareDXB